

POST MATCH SUMMARY REPORT





Inter Miami CF 2 - 2 Palmeiras

Group A - Match 35 23 June 2025 21:00 Kick Off Hard Rock Stadium

Match Summary - Teams

Inter Miami CF

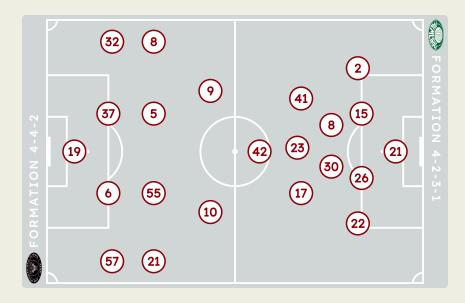
STARTING

- 9 19 GK Oscar USTARI
- 5 MF Sergio BUSQUETS
- 6 DF Tomas AVILES
- 8 MF Telasco SEGOVIA 🔸 66'
- 🚫 9 FW Luis SUAREZ 🔞 65' 🖊 73'
- 10 FW Lionel MESSI 46'
- 21 FW Tadeo ALLENDE 🔞 16' 👃 77'
- 32 DF Noah ALLEN
- 37 DF Maximiliano FALCON
- 55 MF Federico REDONDO + 77'
- 57 DF Marcelo WEIGANDT

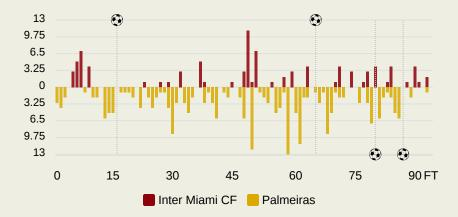
SUBSTITUTES

- 25 GK William YARBROUGH
- 34 GK Rocco RIOS NOVO
- 7 FW Fafa PICAULT 👚 77'
- 14 DF Hector MARTINEZ
- 15 DF Ryan SAILOR
- 🚫 18 DF Jordi ALBA 🚹 66'
- 22 FW LEO AFONSO
- 29 FW Allen OBANDO
- 30 MF Benjamin CREMASCHI 173'
- 81 MF Santi MORALES





Distribution in the Final Third





STARTING

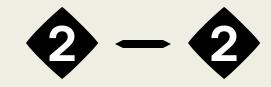
- WEVERTON GK 21 (
- **♣ 67'** MARCOS ROCHA DF 2
 - Richard RIOS MF 8
 - Gustavo GOMEZ DF 15 (
- **↓ 55′** Facundo TORRES FW 17
 - Joaquin PIQUEREZ DF 22
 - Jouquiii I QOEREZ DI ZZ
 - KAPHAEL VEIGA MF 23 (
 - **↓ 18'** MURILO DF 26 (
 - LUCAS EVANGELISTA MF 30
 - ESTEVAO FW 41
 - Jose Manuel LOPEZ FW 42

SUBSTITUTES

- MARCELO LOMBA GK 14
- ↑ 18′ BRUNO FUCHS DF 3
 - Agustin GIAY DF 4
 - VANDERLAN DF 6
 - TRE ANDERSON ME 7
 - FELIPE ANDERSON MF 7
- ↑ 67′ VITOR ROQUE FW 9
- 80' **1** 55' PAULINHO FW 10
 - MAYKE DF 12
 - MICAEL DF 13
- ⊕ 87' ↑ 45' MAURICIO FW 18
 - LUIGHI FW 31
 - Emiliano MARTINEZ MF 32
 - NAVES DF 34
 - THALYS FW 39
 - ↑ 67' ALLAN MF 40

Match Summary - Key Statistics







Possession

Total	44.6%	7.5%	47.9%	Total
2		Goals		2
8 (3)		21 (7)		
546 (473)		Total Passes (Complete)		441 (395)
87 %		Pass Completion %		90 %
108		Completed Line Breaks		99
10		Defensive Line Breaks		16
69		Receptions in the Final Third		187
4		Crosses		38
16		Ball Progressions		35
276 (55)	Defensi	ve Pressures Applied (Direct Pr	ressures)	248 (51)
35		Forced Turnovers		51
53		Second Balls		63
107.6 km		Total Distance Covered		108 km
5 km	Zone 4	5.4 km		



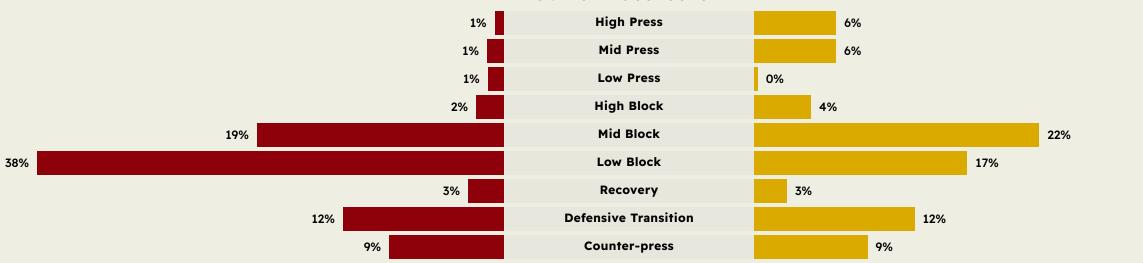
Phases of Play



IN POSSESSION



OUT OF POSSESSION





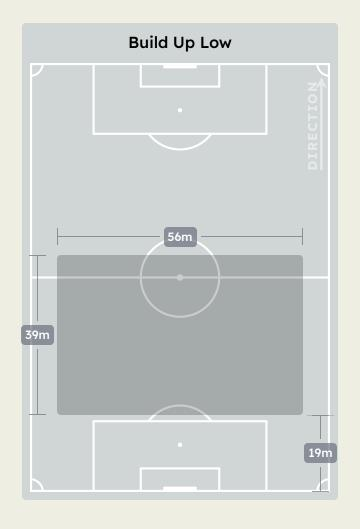
IN POSSESSION

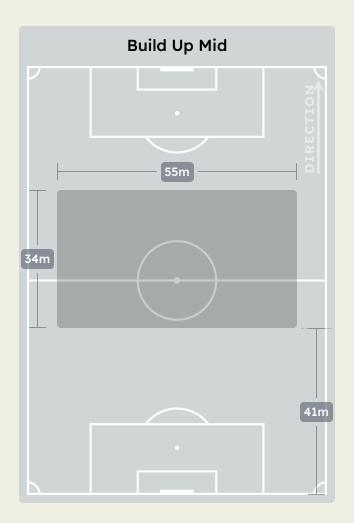


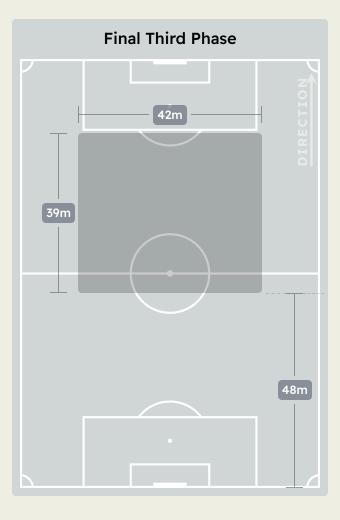
Inter Miami CF v Palmeiras

In Possession Line Height & Team Length



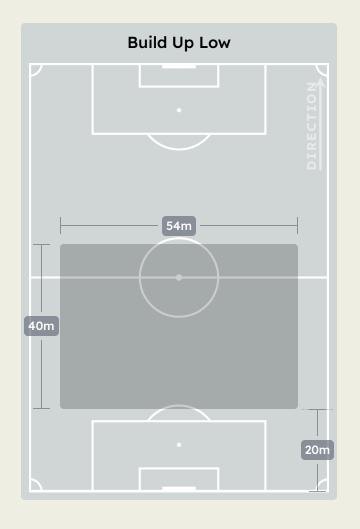


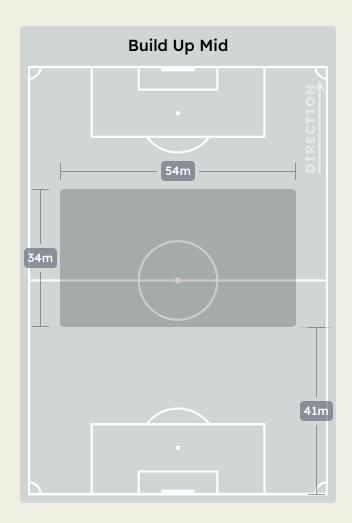


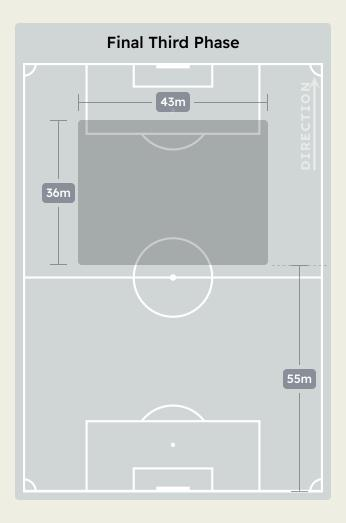


In Possession Line Height & Team Length

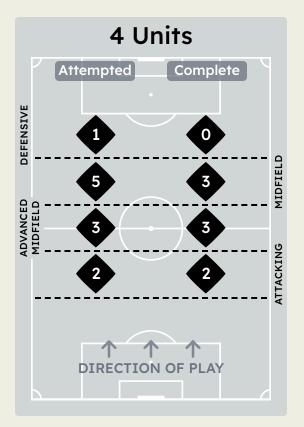












Attempted Line Breaks 11
Inside Shape 3
Outside Shape 8

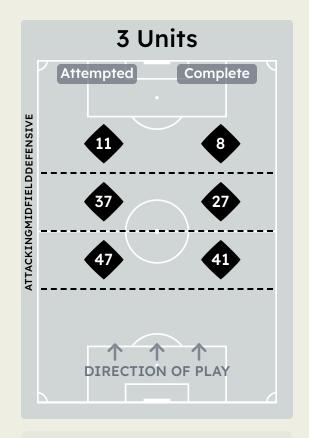
Attempted Line Breaks

137

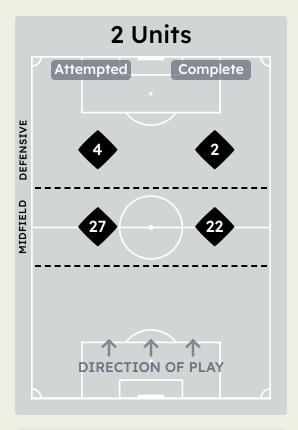






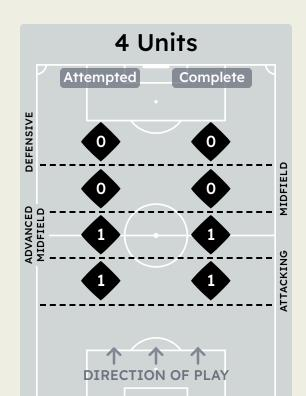


Attempted Line Breaks	95
Inside Shape	43
Outside Shape	52



Attempted Line Breaks	31
Inside Shape	27
Outside Shape	4





Attempted Line Breaks 2
Inside Shape 0
Outside Shape 2

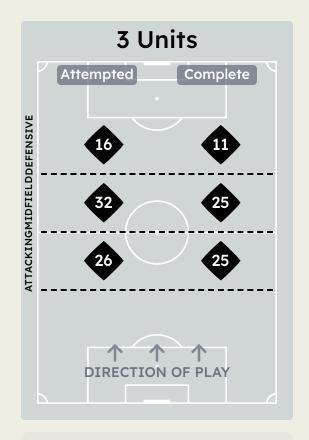
Attempted Line Breaks

123

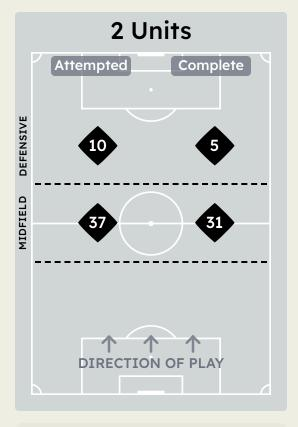












Attempted Line Breaks	47
Inside Shape	24
Outside Shape	23

Inter Miami CF



						4 Uı	nits			3 Units		2 U	Inits		Direction		Di	stribution ⁻	Гуре
#	Player	Line Breaks Attempted	Line Breaks Completed	Line Break Completion %	Attacking Line	Attacking Midfield Line	Midfield Line	Defensive Line	Attacking Line	Midfield Line	Defensive Line	Midfield Line	Defensive Line	Through	Around	Over	Pass	Cross	Ball Progression
19	Oscar USTARI	20	11	55%	1	1	2		7	7		2			1	19	20		
5	Sergio BUSQUETS	22	18	82%					8	8	1	4	1	9	7	6	22		
6	Tomas AVILES	8	5	62%		1			3	2		2		4	2	2	8		
8	Telasco SEGOVIA	8	7	88%			1		1	2	1	3		2	4	2	8		
9	Luis SUAREZ	4	3	75%					1		2		1	2	1	1	4		
10	Lionel MESSI	19	15	79%			1	1	1	4	4	7	1	10	4	5	17	1	1
21	Tadeo ALLENDE	2	2	100%					1	1					1	1	2		
32	Noah ALLEN	9	7	78%		1	1		3	3		1		1	2	6	9		
37	Maximiliano FALCON	18	17	94%	1				14	1		2			17	1	18		
55	Federico REDONDO	11	11	100%					3	4		3	1	3	6	2	11		
57	Marcelo WEIGANDT	13	10	77%					5	4	1	3		2	5	6	13		
7	Fafa PICAULT	2	1	50%							2					2	2		
11	Baltasar RODRIGUEZ																		
18	Jordi ALBA	1	1	100%						1				1			1		
30	Benjamin CREMASCHI																		



						4 U	nits			3 Units		2 U	Inits		Direction		Di	stribution '	Туре
#	Player	Line Breaks Attempted	Line Breaks Completed	Line Break Completion %	Attacking Line	Attacking Midfield Line	Midfield Line	Defensive Line	Attacking Line	Midfield Line	Defensive Line	Midfield Line	Defensive Line	Through	Around	Over	Pass	Cross	Ball Progression
21	WEVERTON	2	1	50%					1				1			2	2		
2	MARCOS ROCHA	18	15	83%		1			6	5	4	2		1	10	7	16	1	1
8	Richard RIOS	14	13	93%					3	7	1	2	1	5	6	3	14		
15	Gustavo GOMEZ	13	10	77%					4	4		5		2	4	7	12	1	
17	Facundo TORRES	3	3	100%						2		1			2	1	3		
22	Joaquin PIQUEREZ	18	12	67%	1				2	3	4	6	2	3	9	6	12	2	4
23	RAPHAEL VEIGA	2	2	100%							1	1		1		1	2		
26	MURILO	5	3	60%					2			3		2	3		5		
30	LUCAS EVANGELISTA	12	10	83%						4		7	1	6	2	4	12		
41	ESTEVAO	3	3	100%						2			1	1	1	1	2	1	
42	Jose Manuel LOPEZ	2								1	1				1	1	1		1
3	BRUNO FUCHS	12	11	92%					7	1	1	3		2	7	3	11		1
9	VITOR ROQUE	1	1	100%								1		1			1		
10	PAULINHO	7	6	86%						1	1	2	3	3	3	1	6		1
18	MAURICIO	7	7	100%					1	2	1	3		1	6		7		
40	ALLAN	4	2	50%							2	1	1	1		3	2	2	

Passing Networks





# Passes From \downarrow to \rightarrow	Oscar USTARI	Sergio BUSQUETS	Tomas AVILES	Telasco SEGOVIA	Luis SUAREZ	Lionel MESSI	Tadeo ALLENDE	Noah ALLEN	Maximiliano FALCON		Marcelo WEIGANDT	Fafa PICAULT	Baltasar RODRIGUEZ	Jordi ALBA	Benjamin CREMASCHI
19 Oscar USTARI		3	3			1	1	2	8		1	1		1	
5 Sergio BUSQUETS	4		5	10		24	1	2	13	7	1			3	1
6 Tomas AVILES	4	11		0	0	2	3		12	2	5		1		
8 Telasco SEGOVIA	1	7	3		9	7	2	4	3	3	1				
9 Luis SUAREZ		3		1		2	3	1	2	1	1				
10 Lionel MESSI		11	4	9	7		4	2		15	1		2	4	
21 Tadeo ALLENDE		3		1	2	4		1	0	4	3			1	
32 Noah ALLEN	1	3		5	1		2		6	3	2		2		
37 Maximiliano FALCON	15	11	10	11	2	2		8		4			2		
55 Federico REDONDO		6	7	1	1	10	4	4	5		6				
57 Marcelo WEIGANDT		1	7	1	1	4	2			6		1	2		
7 Fafa PICAULT											2		0		3
11 Baltasar RODRIGUEZ		2				2		2	1		2			0	
18 Jordi ALBA		2				4		2	1			1	1		0
30 Benjamin CREMASCHI												2	1	1	

Top 5	Player to Player Passe	ers
Player	Passed To	% of Total Team Passes
Sergio BUSQUETS	Lionel MESSI	5.3%
Lionel MESSI	Federico REDONDO	3.3%
Maximiliano FALCON	Oscar USTARI	3.3%
Sergio BUSQUETS	Maximiliano FALCON	2.9%
Tomas AVILES	Maximiliano FALCON	2.7%

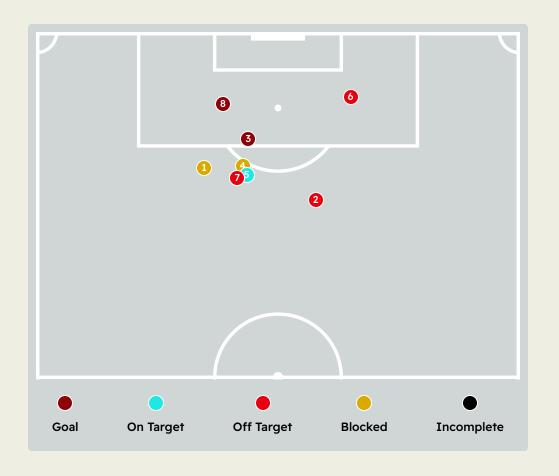
Passing Networks



# Passes From \downarrow to \rightarrow	WEVERTON	MARCOS ROCHA	Richard RIOS	Gustavo GOMEZ	Facundo TORRES	Joaquin PIQUEREZ	RAPHAEL VEIGA	MURILO	LUCAS EVANGELISTA	ESTEVAO	Jose Manuel LOPEZ	BRUNO FUCHS	VITOR ROQUE	PAULINHO	MAURICIO	ALLAN
21 WEVERTON		6	0	5	0	3	0	1	0	1	0	3	0	0	0	0
2 MARCOS ROCHA	1		12	1	1	2	2		8	8	1	2			2	
8 Richard RIOS	1	8		4	3	5		1	3	6	3	2		4	7	2
15 Gustavo GOMEZ	1	7	1		1	4	3	1	1	2		5			3	3
17 Facundo TORRES				1		5			2	1	1	2				
22 Joaquin PIQUEREZ	2		3	1	5		1	2	9	1		5	1	7	2	
23 RAPHAEL VEIGA		2	4	2	3	1		0	0	1		1				
26 MURILO	2	1	3			2			1		1					
30 LUCAS EVANGELISTA		5	4	2	3	9	4	2		3	2	1		2	1	
41 ESTEVAO		7	6	1			3		1		1			2	2	1
42 Jose Manuel LOPEZ			2		3	1			1	1		0			1	1
3 BRUNO FUCHS	3	4	2	6		6			1		1		0	2	3	
9 VITOR ROQUE			2			1								1	0	
10 PAULINHO		1	1			6			2		3		2		3	2
18 MAURICIO		4	5	2		2			1	1	1	2	1	5		2
40 ALLAN			4	1						1				1	2	

Top 5	Player to Player Passe	rs
Player	Passed To	% of Total Team Passes
MARCOS ROCHA	Richard RIOS	3.2%
Joaquin PIQUEREZ	LUCAS EVANGELISTA	2.4%
LUCAS EVANGELISTA	Joaquin PIQUEREZ	2.4%
MARCOS ROCHA	LUCAS EVANGELISTA	2.1%
MARCOS ROCHA	ESTEVAO	2.1%





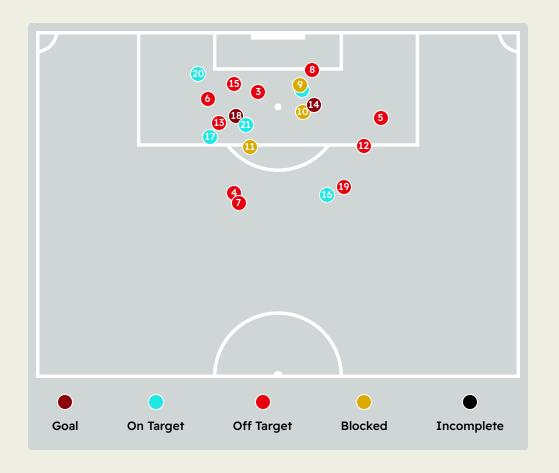


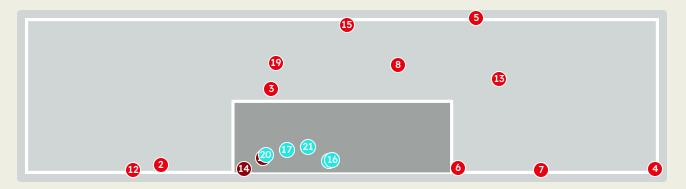
Key	Outcome	Shots
•	Goals	2
•	On Target	1
•	Off Target	3
	Blocked	2
•	Incomplete	0



Time	Player	Outcome	Body Part	Delivery Type
7	8 Telasco SEGOVIA	Incomplete - Blocked	Left Foot	Pass
7	55 Federico REDONDO	Off Target	Right Foot	Loose Ball
15	21 Tadeo ALLENDE	On Target - Goal	Right Foot	Ball Progression
27	9 Luis SUAREZ	Incomplete - Blocked	Right Foot	Pass
48	10 Lionel MESSI	On Target - Saved	Left Foot	Pass
51	21 Tadeo ALLENDE	Off Target	Right Foot	Pass
57	10 Lionel MESSI	Off Target	Left Foot	Pass
64	9 Luis SUAREZ	On Target - Goal	Left Foot	Ball Progression







Key	Outcome	Shots
•	Goals	2
	On Target	5
•	Off Target	11
	Blocked	3
•	Incomplete	0

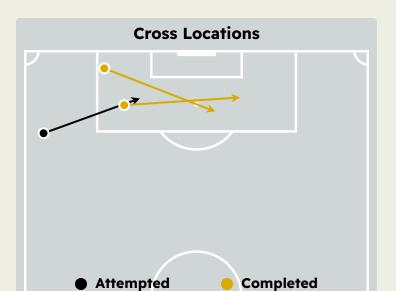


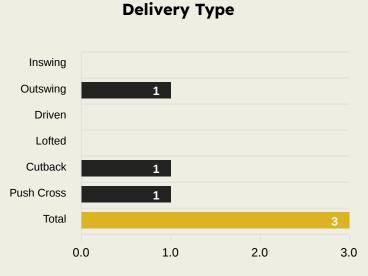
Time	Player	Outcome	Body Part	Delivery Type
3	15 Gustavo GOMEZ	On Target - Saved	Head	Corner
11	42 Jose Manuel LOPEZ	Off Target	Left Foot	Pass
19	3 BRUNO FUCHS	Off Target	Head	Freekick
20	22 Joaquin PIQUEREZ	Off Target	Left Foot	Pass
30	41 ESTEVAO	Off Target	Left Foot	Pass
31	17 Facundo TORRES	Off Target	Left Foot	Pass
38	22 Joaquin PIQUEREZ	Deflected Off Target - Defensive Event	Left Foot	Interception
39	42 Jose Manuel LOPEZ	Off Target	Head	Corner
44	15 Gustavo GOMEZ	Incomplete - Blocked	Head	Corner
45	17 Facundo TORRES	Incomplete - Blocked	Right Foot	Pass
61	15 Gustavo GOMEZ	Incomplete - Blocked	Right Foot	Pass
66	10 PAULINHO	Off Target	Right Foot	Pass
68	41 ESTEVAO	Off Target	Right Foot	Ball Progression
79	10 PAULINHO	On Target - Goal	Right Foot	Pass
81	9 VITOR ROQUE	Off Target	Head	Cross
82	40ALLAN	On Target - Saved	Left Foot	Loose Ball
84	18 MAURICIO	On Target - Saved	Left Foot	Pass



Time	Player	Outcome	Body Part	Delivery Type
86	18 MAURICIO	On Target - Goal	Right Foot	Loose Ball
89	18 MAURICIO	Off Target	Left Foot	Loose Ball
94	10 PAULINHO	On Target - Saved	Left Foot	Pass
94	9 VITOR ROQUE	On Target - Saved	Right Foot	Ball Progression

Crosses (Open Play)

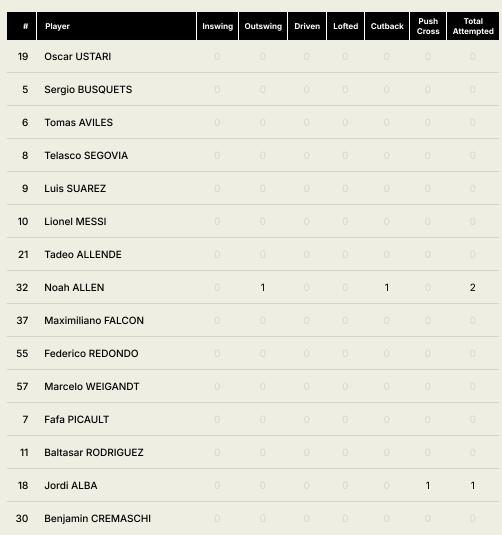






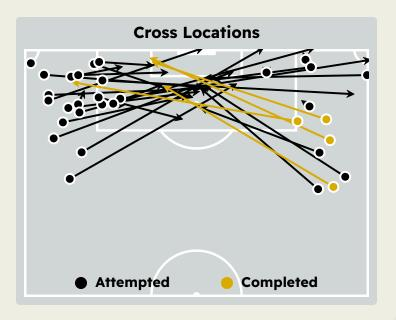


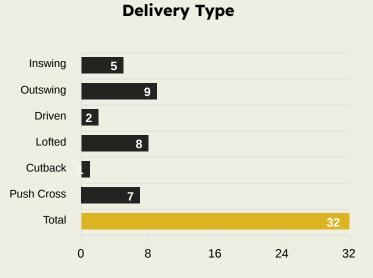


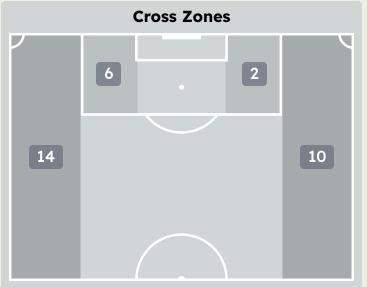


Crosses (Open Play)











#	Player	Inswing	Outswing	Driven	Lofted	Cutback	Push Cross	Total Attempted
21	WEVERTON							
2	MARCOS ROCHA		3					3
8	Richard RIOS				1			1
15	Gustavo GOMEZ				1			1
17	Facundo TORRES			2	2		2	6
22	Joaquin PIQUEREZ		5		3		1	9
23	RAPHAEL VEIGA						1	1
26	MURILO							
30	LUCAS EVANGELISTA							
41	ESTEVAO	1				1		2
42	Jose Manuel LOPEZ							
3	BRUNO FUCHS							
9	VITOR ROQUE						2	2
10	PAULINHO	1	1		1		1	4
18	MAURICIO							
40	ALLAN	3						3

Offering to Receive



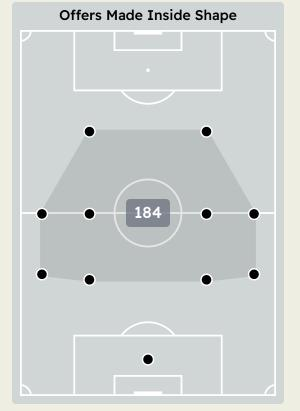


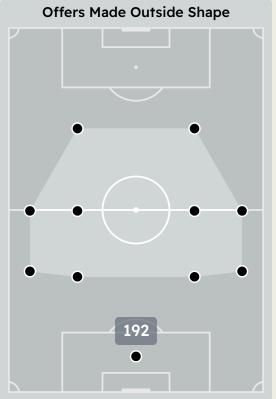












#	Player	Offers Made	Offers Received	% Made & Received
19	Oscar USTARI	3	2	66.7%
5	Sergio BUSQUETS	20	12	60%
6	Tomas AVILES	12	3	25%
8	Telasco SEGOVIA	52	23	44.2%
9	Luis SUAREZ	44	20	45.5%
10	Lionel MESSI	53	38	71.7%
21	Tadeo ALLENDE	44	13	29.5%
32	Noah ALLEN	33	9	27.3%
37	Maximiliano FALCON	4	2	50%
55	Federico REDONDO	33	13	39.4%
57	Marcelo WEIGANDT	32	5	15.6%
7	Fafa PICAULT	8	1	12.5%
11	Baltasar RODRIGUEZ	14	8	57.1%
18	Jordi ALBA	19	6	31.6%
30	Benjamin CREMASCHI	5	1	20%

57
Offers Made in Defensive Third

Offers Made in Middle Third

Offering to Receive



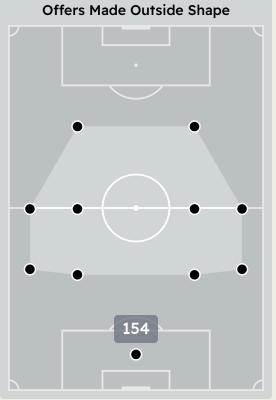












#	Player	Offers Made	Offers Received	% Made & Received
21	WEVERTON	2	2	100%
2	MARCOS ROCHA	8	4	50%
8	Richard RIOS	31	13	41.9%
15	Gustavo GOMEZ	12	4	33.3%
17	Facundo TORRES	40	13	32.5%
22	Joaquin PIQUEREZ	32	14	43.8%
23	RAPHAEL VEIGA	28	8	28.6%
26	MURILO	2	2	100%
30	LUCAS EVANGELISTA	7	6	85.7%
41	ESTEVAO	48	12	25%
42	Jose Manuel LOPEZ	51	9	17.6%
3	BRUNO FUCHS	12	7	58.3%
9	VITOR ROQUE	4	3	75%
10	PAULINHO	13	5	38.5%
18	MAURICIO	29	15	51.7%
40	ALLAN	8	0	0%



Offers Made in Middle Third



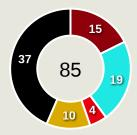
Movement to Receive

Inter Miami CF

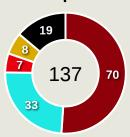
Movement Types by Phase



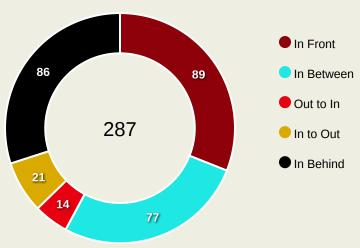
Progression Phase



Build Up Phase

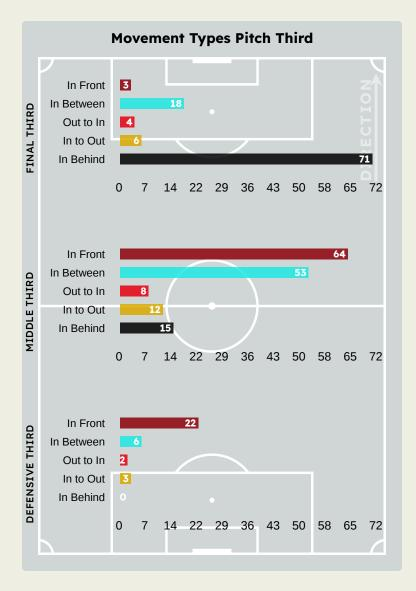


All Movement Types



Top Ranked Players

Туре	Player	Movements
In Front	10 Lionel MESSI	19
In Between	10 Lionel MESSI	19
Out to In	9 Luis SUAREZ	5
In to Out	8 Telasco SEGOVIA	8
In Behind	21 Tadeo ALLENDE	31



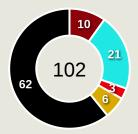
Movement to Receive



Movement Types by Phase



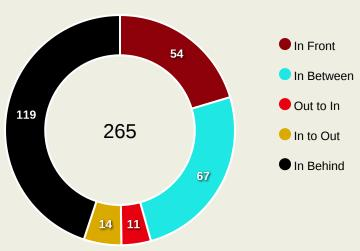
Progression Phase



Build Up Phase

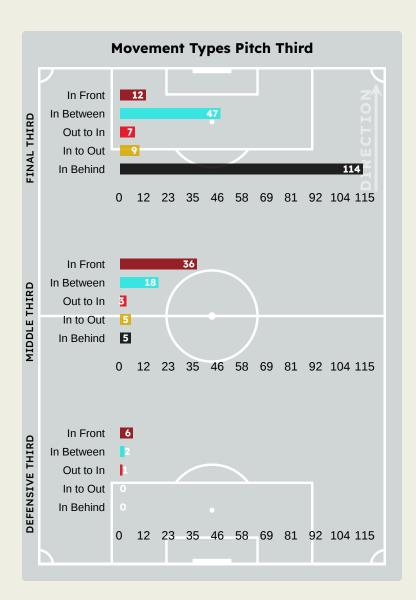


All Movement Types



Top Ranked Players

Туре	Player	Movements
In Front	18 MAURICIO	13
In Between	42 Jose Manuel LOPEZ	23
Out to In	17 Facundo TORRES	5
In to Out	42 Jose Manuel LOPEZ	6
In Behind	41 ESTEVAO	38





OUT OF POSSESSION



Inter Miami CF v Palmeiras

Defensive Actions

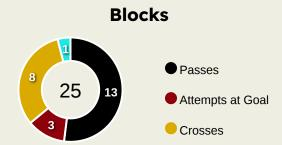












Possession Contests

Most Possession Regains

Noah ALLEN LEFT BACK

38

Physical Duels

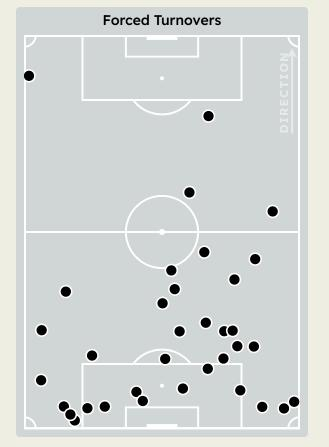
Aerial Duels

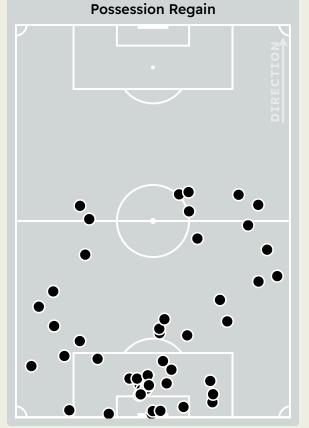
Duels



30 Benjamin CREMASCHI

Inter Miami CF







Defensive Actions



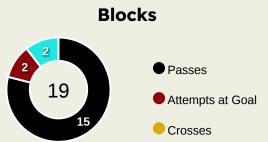


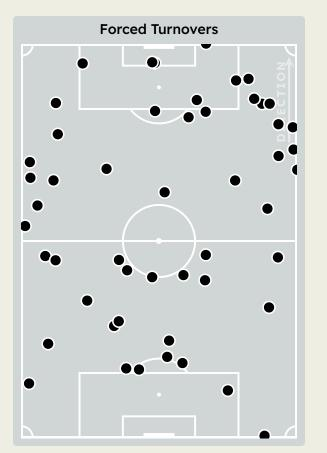


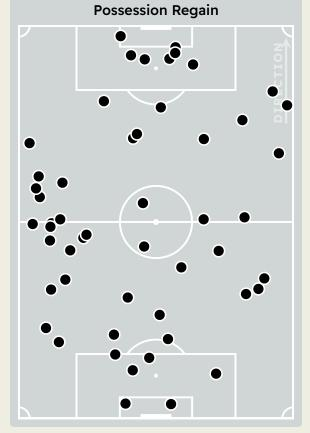


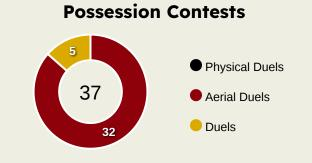










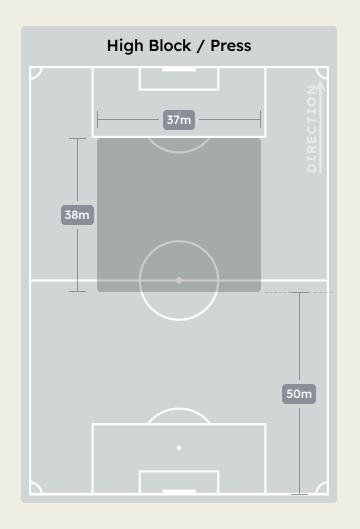


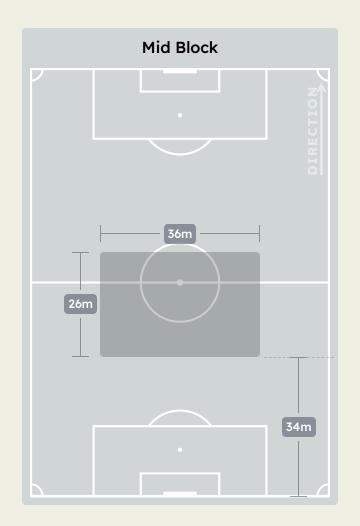


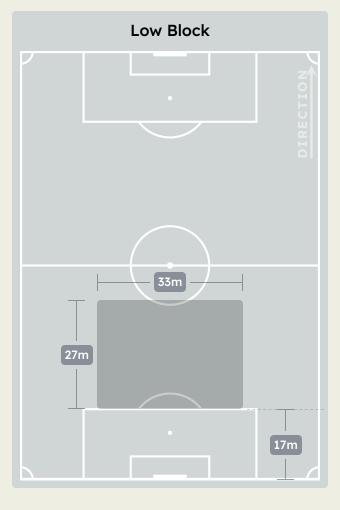
#	Player	Total Possession Regains
21	WEVERTON	2
2	MARCOS ROCHA	2
8	Richard RIOS	4
15	Gustavo GOMEZ	7
17	Facundo TORRES	2
22	Joaquin PIQUEREZ	7
23	RAPHAEL VEIGA	2
26	MURILO	
30	LUCAS EVANGELISTA	3
41	ESTEVAO	2
42	Jose Manuel LOPEZ	
3	BRUNO FUCHS	6
9	VITOR ROQUE	
10	PAULINHO	2
18	MAURICIO	
40	ALLAN	

Defensive Line Height & Team Length



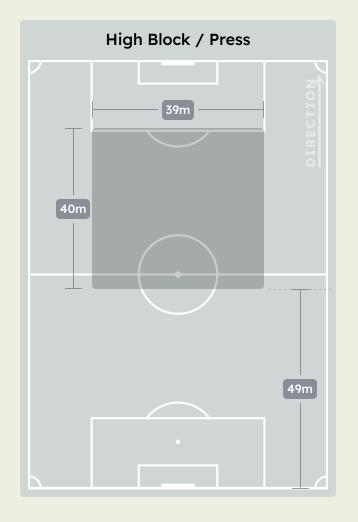


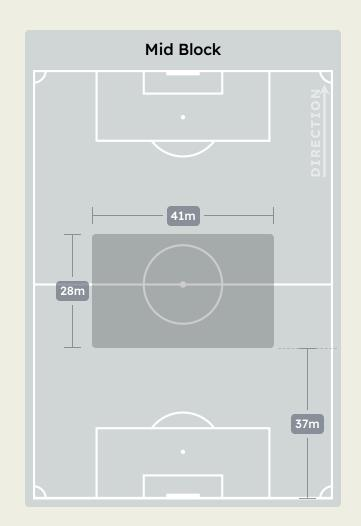


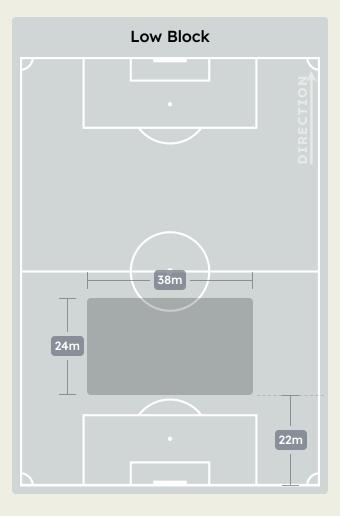


Defensive Line Height & Team Length





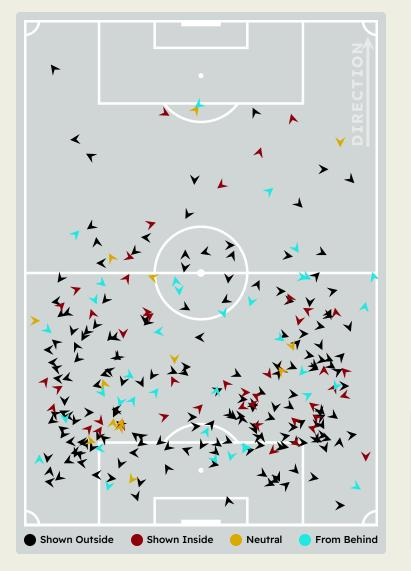




Defensive Pressure







276	Total Pressures	248
55	Direct Pressures	51
1.8s	Avg Pressure Duration	1.66s
35	Forced Turnovers	51
17.65s	Ball Recovery Time	18.37s
86	Pushing on into Pressing	91
140	Pushing on	256
46	Pressing Direction Inside	52
180	Pressing Direction Outside	131

Most Direct Pressures

10

Telasco SEGOVIA

LEFT MIDFIELD

Most Direct Pressures

B
Gustavo GOMEZ
RIGHT CENTRE BACK





GOALKEEPING





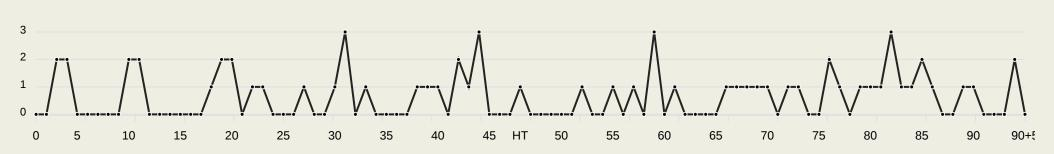
Inter Miami CF v Palmeiras

Goalkeeping Involvement



Inter Miami CF

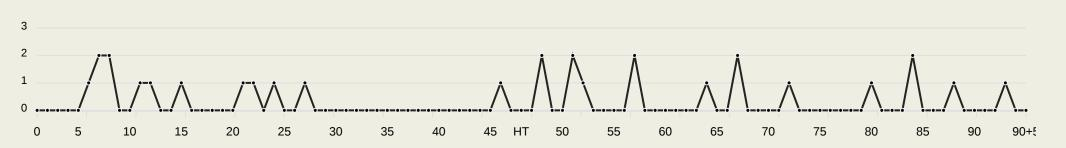
Inter Miami CF GK Involvement Timeline





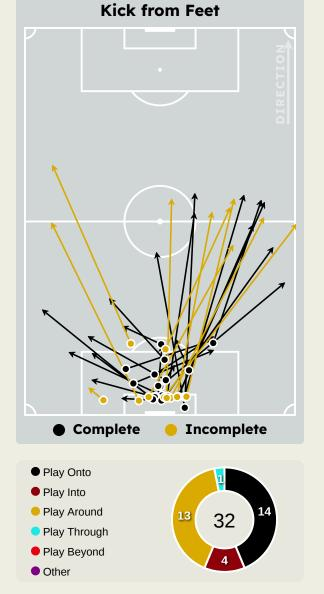


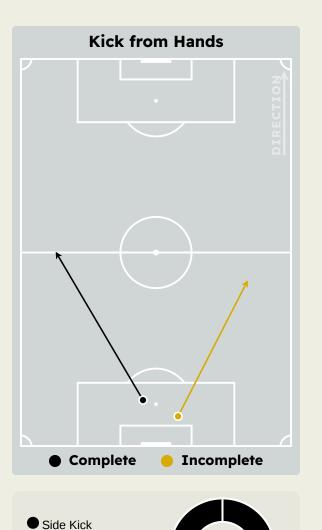
Palmeiras GK Involvement Timeline





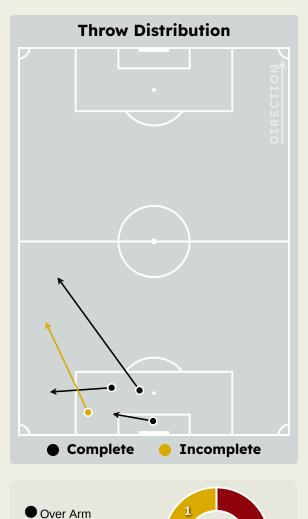
Goalkeeping Distribution





From Hands

Drop Kick

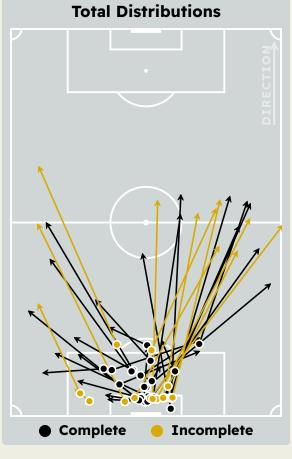


Under Arm

Side Arm

Chest

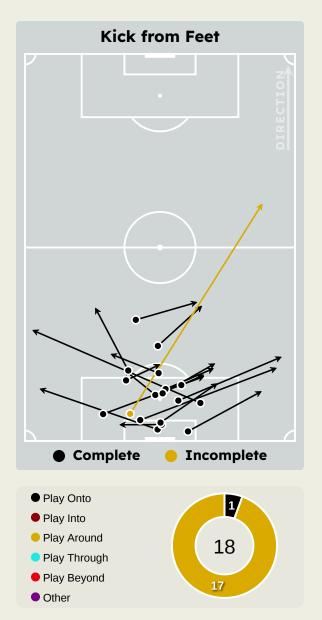


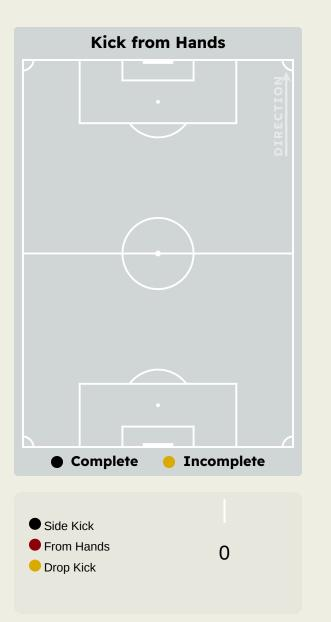


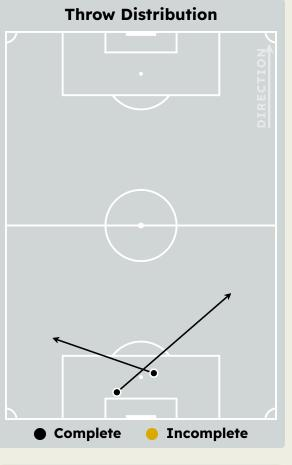


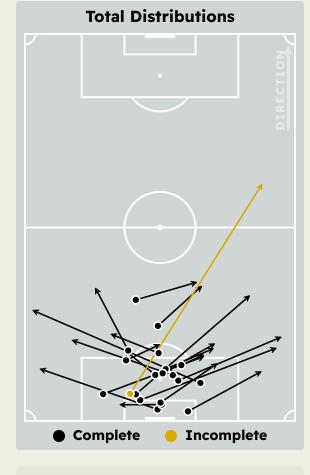
Goalkeeping Distribution











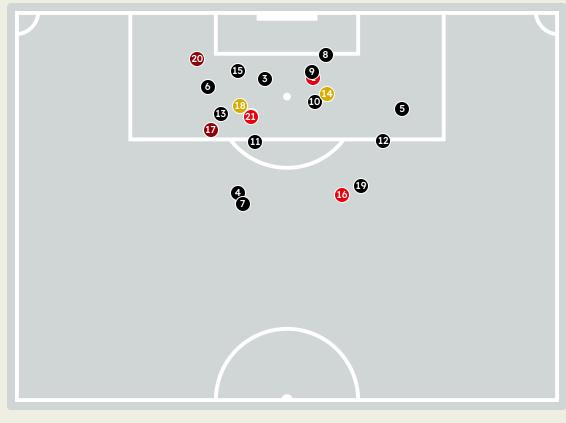




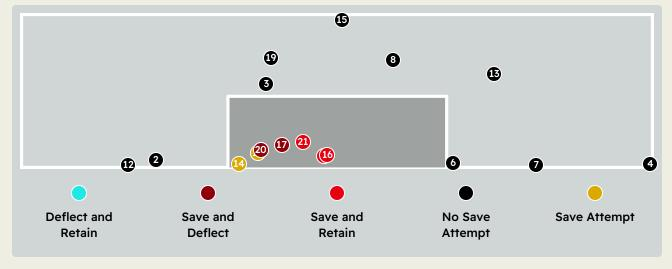
Goal Prevention

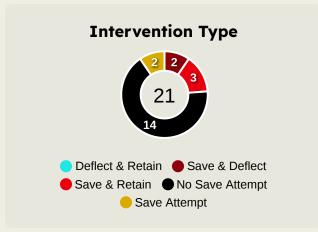


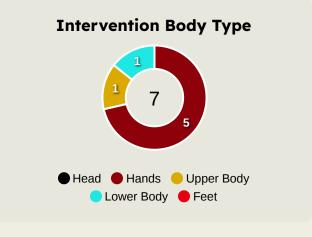












Total Attempts on Goal	Total Goal	Save &	Deflect &	Save &	Save	No Save
Faced	Interventions	Retain	Retain	Deflect	Attempt	Attempt
21	5	3	0	2	2	14

8

2

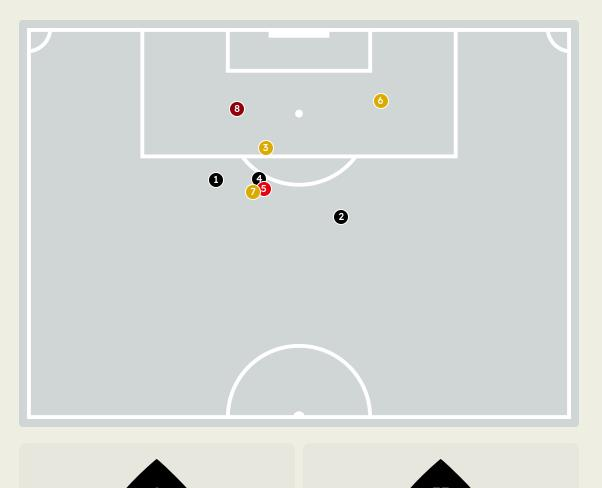
Goal Prevention

Total Attempts on Goal Faced

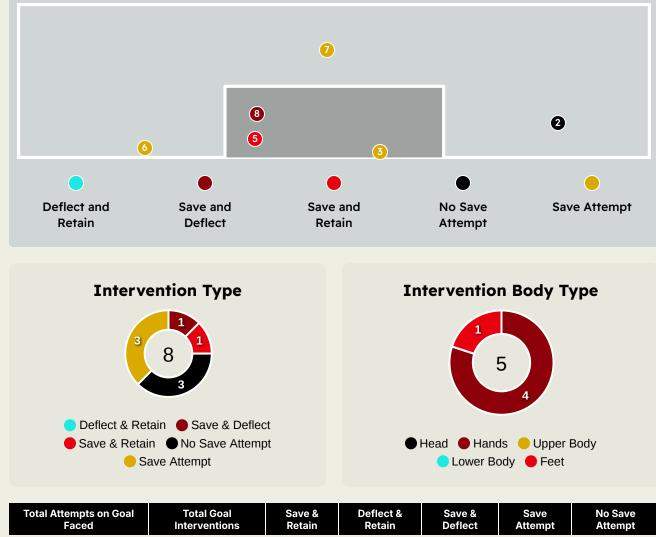


3

3



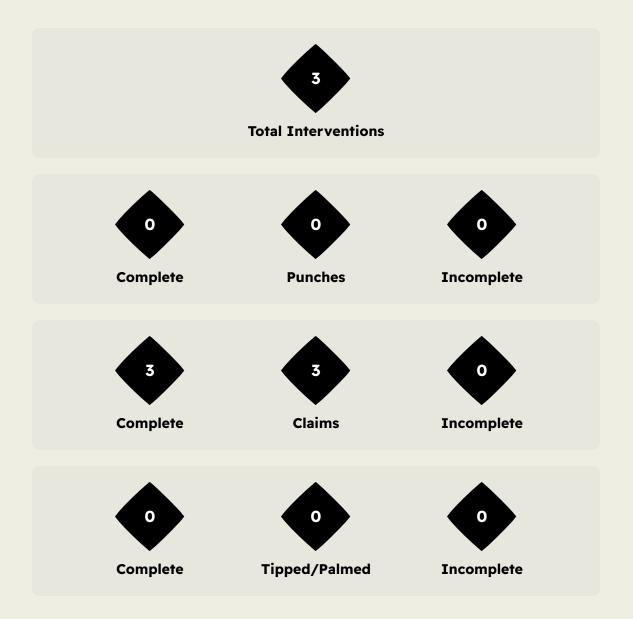
Save %

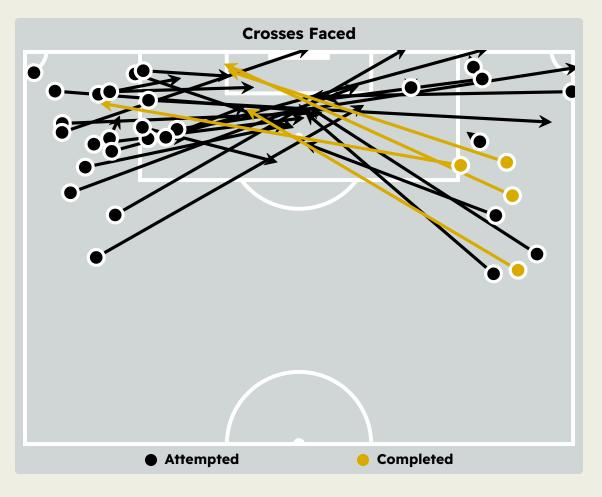


0

Aerial Control





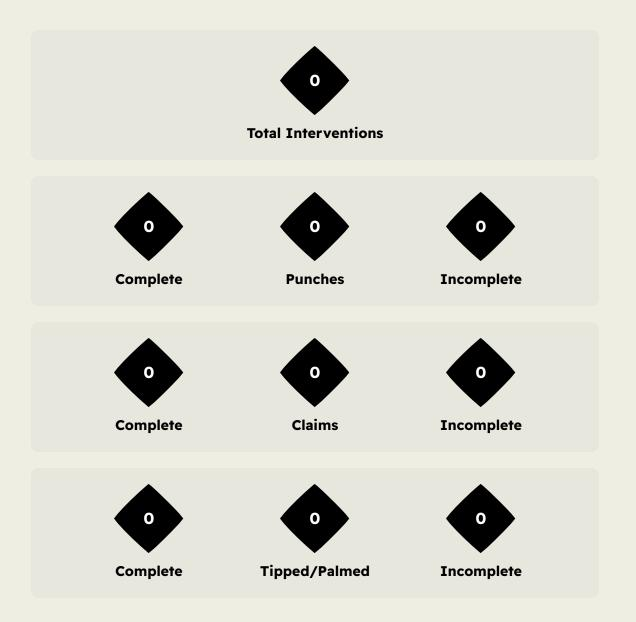


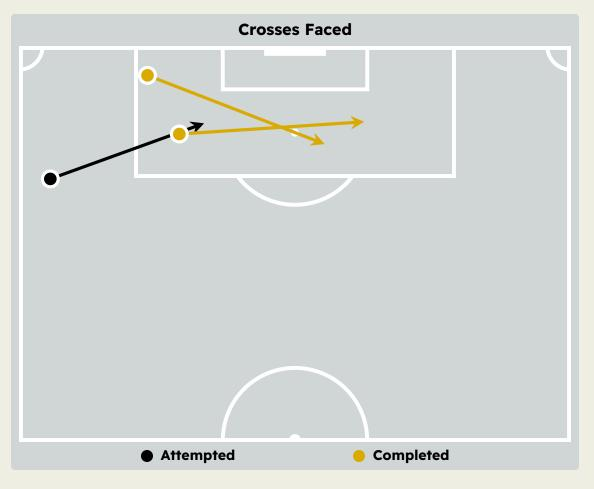
Delivery Types Faced

Total	In Swing	Out Swing	Driven	Lofted	Cutback	Push
38	8	12	2	8	1	7

Aerial Control







Delivery Types Faced

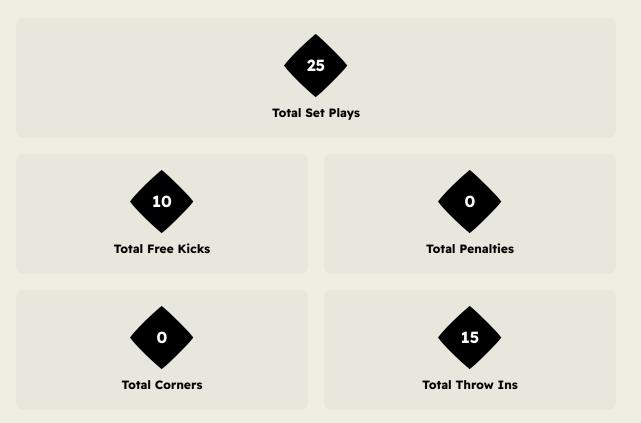
Total	In Swing	Out Swing	Driven	Lofted	Cutback	Push
4	1	1			1	1



SET PLAYS



Set Plays

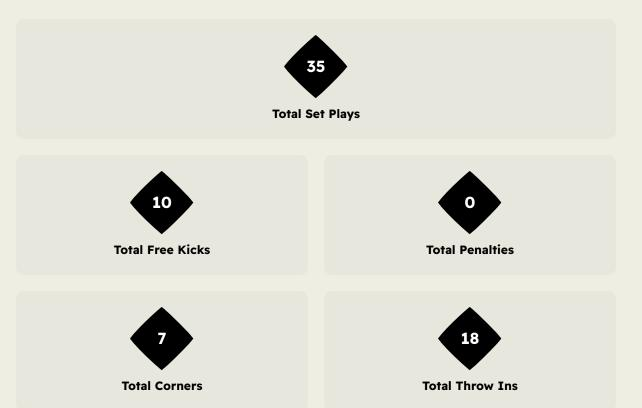


Free Kicks	
Туре	Total
Direct	9
Direct (on target)	
Direct (off target)	
Indirect	1

Corne	ers		
Delivery Type	From Left Side	From Right Side	Total
Direct to Area			
Short			
Edge of Penalty Area			

Corne	rs
Delivery Style	Total
Inswing	
Outswing	
Driven	
Lofted	

Set Plays



Free Kicks	
Туре	Total
Direct	7
Direct (on target)	
Direct (off target)	
Indirect	3



Corne	ers		
Delivery Type	From Left Side	From Right Side	Total
Direct to Area	3	3	6
Short		1	1
Edge of Penalty Area			

Corne	rs
Delivery Style	Total
Inswing	3
Outswing	3
Driven	
Lofted	



INDIVIDUAL DATA IN POSSESSION





In Possession - Distributions



#	Player	Passes Attempted	Passes Completed	Pass Completion %	Switches of Play	Crosses Attempted	Crosses Completed	Line Breaks Attempted	Line Breaks Completed	Line Break Completion %	Ball Progressions	Take Ons	Step Ins	Attempts at Goal	Goals
19	Oscar USTARI	39	27	69%	0	0	0	20	11	55%	0	0	0	0	0
5	Sergio BUSQUETS	76	71	93%	1			22	18	82%					
6	Tomas AVILES	44	40	91%				8	5	62%					
8	Telasco SEGOVIA	43	40	93%				8	7	88%				1	
9	Luis SUAREZ	23	14	61%	1			4	3	75%	5	4	1	2	1
10	Lionel MESSI	67	59	88%	1	1		19	15	79%	5	5		2	
21	Tadeo ALLENDE	22	19	86%				2	2	100%	3	1	2	2	1
32	Noah ALLEN	37	30	81%	1	2	1	9	7	78%					
37	Maximiliano FALCON	68	65	96%				18	17	94%					
55	Federico REDONDO	52	44	85%				11	11	100%	1		1	1	
57	Marcelo WEIGANDT	41	35	85%				13	10	77%					
7	Fafa PICAULT	6	5	83%				2	1	50%					
11	Baltasar RODRIGUEZ	12	9	75%							1		1		
18	Jordi ALBA	11	11	100%		1	1	1	1	100%	1	1			
30	Benjamin CREMASCHI	5	4	80%											

In Possession - Offers & Receptions



	Offer movement types								
# Player	Total Offers	In Front	In Between	Out to In	In to Out	In Behind	No Movement	Offers Received	
19 Oscar USTARI	3						3	2	
5 Sergio BUSQUETS	20	9	8		1		2	12	
6 Tomas AVILES	12						12	3	
8 Telasco SEGOVIA	52	12	12	2	8	3	15	23	
9 Luis SUAREZ	44	5	18	5	1	12	3	20	
10 Lionel MESSI	53	19	19	2	3	2	8	38	
21 Tadeo ALLENDE	44	1	4	2	2	31	4	13	
32 Noah ALLEN	33	9		1		9	14	9	
37 Maximiliano FALCON	4						4	2	
55 Federico REDONDO	33	19	7		1	3	3	13	
57 Marcelo WEIGANDT	32	9	2	1	1	5	14	5	
7 Fafa PICAULT	8					7	1	1	
11 Baltasar RODRIGUEZ	14	4	1	1	2	4	2	8	
18 Jordi ALBA	19	2	3		2	9	3	6	
30 Benjamin CREMASCHI	5		3			1	1	1	

In Possession - Distributions





#	Player	Passes Attempted	Passes Completed	Pass Completion %	Switches of Play	Crosses Attempted	Crosses Completed	Line Breaks Attempted	Line Breaks Completed	Line Break Completion %	Ball Progressions	Take Ons	Step Ins	Attempts at Goal	Goals
21	WEVERTON	20	19	95%	1	0	0	2	1	50%	0	0	0	0	0
2	MARCOS ROCHA	50	45	90%	2	3	1	18	15	83%	2		2		
8	Richard RIOS	57	52	91%	4	1	1	14	13	93%	1		1		
15	Gustavo GOMEZ	38	33	87%	2	1		13	10	77%				3	
17	Facundo TORRES	13	12	92%		8	2	3	3	100%	1	1		2	
22	Joaquin PIQUEREZ	58	48	83%	1	9		18	12	67%	7	3	4	2	
23	RAPHAEL VEIGA	16	14	88%		3	1	2	2	100%					
26	MURILO	13	10	77%	1			5	3	60%	3		3		
30	LUCAS EVANGELISTA	41	38	93%	3			12	10	83%	1		1		
41	ESTEVAO	26	24	92%		4	3	3	3	100%	6	4	2	2	
42	Jose Manuel LOPEZ	14	10	71%				2			2	1	1	2	
3	BRUNO FUCHS	31	29	94%	2			12	11	92%	3		3	1	
9	VITOR ROQUE	4	4	100%		2		1	1	100%	1	1		2	
10	PAULINHO	23	22	96%	1	4		7	6	86%	5	2	3	3	1
18	MAURICIO	27	26	96%				7	7	100%	2	1	1	3	1
40	ALLAN	10	9	90%		3	1	4	2	50%	1		1	1	

In Possession - Offers & Receptions



		Offer movement types							
# Player	Total Offers	In Front	In Between	Out to In	In to Out	In Behind	No Movement	Offers Received	
21 WEVERTON	2						2	2	
2 MARCOS ROCHA	8	1	1			1	5	4	
8 Richard RIOS	31	12	9	1	2	1	6	13	
15 Gustavo GOMEZ	12	5	2			2	3	4	
17 Facundo TORRES	40	2	9	5	2	18	4	13	
22 Joaquin PIQUEREZ	32	3	2			10	17	14	
23 RAPHAEL VEIGA	28	6	6		2	13	1	8	
26 MURILO	2	1					1	2	
30 LUCAS EVANGELISTA	7	5					2	6	
41 ESTEVAO	48	1	3			38	6	12	
42 Jose Manuel LOPEZ	51		23	1	6	18	3	9	
3 BRUNO FUCHS	12	2	2			2	6	7	
9 VITOR ROQUE	4				1	2	1	3	
10 PAULINHO	13	2	2	2		7		5	
18 MAURICIO	29	13	6	2		4	4	15	
40 ALLAN	8	1	2		1	3	1		



INDIVIDUAL DATA OUT OF POSSESSION





Out of Possession



#	Player	Tackles Made / Won	Blocks	Interceptions	Pressing Direct	Pressing Indirect	Duels Won - Aerial	Duels Won - Physical	Possession Contests won	Clearances	Loose Ball Receptions	Pushing On	Pushing On into Pressing	Possession Regains	Possession Interrupted
19	Oscar USTARI	0 / 0	0	0	0	0	0	0	0	0	0	0	0	7	0
5	Sergio BUSQUETS	3 / 0	4		4	24	1		1	2	6	4	1		5
6	Tomas AVILES	1/1	3		5	11	1		1	9	5	5	2	6	4
8	Telasco SEGOVIA	6 / 1	1		10	26				1	6	9	6	2	1
9	Luis SUAREZ	1/0	1		2	5	1		1		3	8	6	1	
10	Lionel MESSI	3 / 0			2	8					3	6	3		
21	Tadeo ALLENDE	2 / 0	5		8	40	4		4		1	16	13		4
32	Noah ALLEN	3 / 2	4	1	4	16	1		1	7	5	20	13	9	2
37	Maximiliano FALCON	3 / 2	2		5	6	6		6	7	4	6	6	6	8
55	Federico REDONDO	2 / 0	1		4	24			1	2	7	19	8	1	1
57	Marcelo WEIGANDT	4 / 0	4	3	5	28				3	2	33	22	6	6
7	Fafa PICAULT				1	10						5	4		
11	Baltasar RODRIGUEZ				2	6					1	2	1		
18	Jordi ALBA	2/0	1		2	13				2		5	1		3
30	Benjamin CREMASCHI	1/0			1	4	2		2	2	3	2		1	1

Out of Possession



#	Player	Tackles Made / Won	Blocks	Interceptions	Pressing Direct	Pressing Indirect	Duels Won - Aerial	Duels Won - Physical	Possession Contests won	Clearances	Loose Ball Receptions	Pushing On	Pushing On into Pressing	Possession Regains	Possession Interrupted
21	WEVERTON	0 / 0	0	0	0	0	0	0	0	0	2	0	0	2	0
2	MARCOS ROCHA		2			3				4	2	20	1	2	4
8	Richard RIOS	2 / 0	4	2	6	33	1		1	1	5	32	13	4	3
15	Gustavo GOMEZ	5 / 1	2		8	10	5		5	4	5	33	6	7	4
17	Facundo TORRES	4 / 0	1	1	3	12	2		2	2	2	13	5	2	2
22	Joaquin PIQUEREZ	2/1		2	6	11					9	17	7	7	
23	RAPHAEL VEIGA	1/1	1		4	23			1	1	3	19	11	2	1
26	MURILO					1	1		1		3				
30	LUCAS EVANGELISTA	1/0	2	2	4	21				2	3	25	9	3	3
41	ESTEVAO	2 / 0	2	2	4	22					4	21	11	2	1
42	Jose Manuel LOPEZ	6/0	2		5	45	2		3		1	36	19		2
3	BRUNO FUCHS	8 / 1	2	1	6	1	4		5	3	3	17	2	6	5
9	VITOR ROQUE					2	1		1		2	4	1		
10	PAULINHO	2 / 1		1		1			1		1	2		2	1
18	MAURICIO		1		3	9					4	12	4		
40	ALLAN	2/0			2	3					2	5	2		1



INDIVIDUAL DATA PHYSICAL





Physical Data



#	Player	Total Distance (m)	Zone 1: 0-7 km/h (m)	Zone 2: 7-15 km/h (m)	Zone 3: 15-20 km/h (m)	Zone 4: 20-25 km/h (m)	Zone 5: 25+ km/h (m)	High Speed Runs (Zone 3)	Sprints (Zone 4 & 5)	Top Speed (km/h)
19	Oscar USTARI	5133.6	4293.2	778.4	59.2	2.8				20.8
5	Sergio BUSQUETS	10082.7	4145.7	4565.0	1083.8	240.6	47.6	104.0	16.0	27.3
6	Tomas AVILES	9426.5	4169.2	4067.4	801.2	289.6	99.0	73.0	25.0	30.5
8	Telasco SEGOVIA	8374.2	3142.7	2941.3	1485.1	738.9	66.3	138.0	51.0	27.4
9	Luis SUAREZ	7878.5	3318.3	3102.5	878.6	444.3	134.8	84.0	36.0	27.7
10	Lionel MESSI	7988.0	5112.1	1739.8	756.9	326.3	52.9	66.0	26.0	28.7
21	Tadeo ALLENDE	9087.2	3567.7	3475.8	1229.9	534.0	279.7	103.0	48.0	33.5
32	Noah ALLEN	10853.5	3936.2	4671.7	1223.9	608.3	413.3	110.0	53.0	33.1
37	Maximiliano FALCON	9276.3	4391.5	3811.5	662.1	298.2	112.9	67.0	26.0	31.4
55	Federico REDONDO	9108.5	3206.8	4278.5	1113.1	393.5	116.6	98.0	32.0	30.2
57	Marcelo WEIGANDT	9637.8	3984.7	3997.6	932.0	394.6	328.9	87.0	34.0	32.1
7	Fafa PICAULT	2210.6	613.1	977.1	394.2	199.0	27.2	35.0	14.0	29.2
11	Baltasar RODRIGUEZ	2383.1	616.1	1133.1	377.2	186.6	70.1	32.0	16.0	27.1
18	Jordi ALBA	3621.9	1232.6	1574.7	477.6	177.6	159.4	43.0	20.0	31.3
30	Benjamin CREMASCHI	2552.4	880.2	1060.1	376.4	167.7	68.1	34.0	12.0	30.7

Physical Data



#	Player	Total Distance (m)	Zone 1: 0-7 km/h (m)	Zone 2: 7-15 km/h (m)	Zone 3: 15-20 km/h (m)	Zone 4: 20-25 km/h (m)	Zone 5: 25+ km/h (m)	High Speed Runs (Zone 3)	Sprints (Zone 4 & 5)	Top Speed (km/h)
21	WEVERTON	5133.2	4264.3	759.7	87.4	21.9		8.0	2.0	24.9
2	MARCOS ROCHA	7353.9	2999.8	2960.0	830.6	399.8	163.8	68.0	33.0	29.8
8	Richard RIOS	10901.0	4382.8	4052.1	1638.3	597.6	230.2	134.0	53.0	29.9
15	Gustavo GOMEZ	8849.2	4563.8	2906.1	846.3	349.9	183.1	80.0	30.0	31.1
17	Facundo TORRES	6661.5	2273.9	2916.0	924.2	476.5	70.8	81.0	38.0	30.3
22	Joaquin PIQUEREZ	9882.3	4927.0	3248.1	1110.9	418.2	178.0	94.0	36.0	32.2
23	RAPHAEL VEIGA	5872.7	1949.5	2621.6	1011.3	215.5	74.8	94.0	18.0	30.3
26	MURILO	1674.6	705.7	784.0	116.3	33.8	34.8	9.0	3.0	33.8
30	LUCAS EVANGELISTA	8689.9	2583.6	4534.6	1119.6	337.2	114.9	106.0	24.0	28.9
41	ESTEVAO	10122.7	4052.0	3872.2	1206.4	688.1	304.0	106.0	60.0	34.0
42	Jose Manuel LOPEZ	9588.7	3786.3	3998.5	1070.3	545.8	187.7	99.0	41.0	30.7
3	BRUNO FUCHS	7442.9	3866.1	2245.8	786.1	380.7	164.2	70.0	28.0	30.1
9	VITOR ROQUE	2685.2	1197.8	951.4	239.4	189.6	107.1	19.0	14.0	31.2
10	PAULINHO	4284.1	1891.7	1414.4	558.6	233.1	186.2	42.0	19.0	29.8
18	MAURICIO	5660.0	2089.1	2288.0	921.1	292.5	69.3	86.0	27.0	27.6
40	ALLAN	3208.0	1348.4	1129.9	443.1	181.3	105.4	39.0	18.0	31.0

